

Warewashing green&clean multi-rinse Rack Type, Energy Saving Device, ZERO LIME Device, electric, 200r/h, R>L



Item No.

Unit to be Electrolux multi-rinse rack type dishwasher. Operating direction left to right or right to left. Featured built-in Energy Saving Device (ESD) recovers the heat inside the machine to heat up incoming cold water to the boiler. ZERO LIME device automatically de-scales the whole hydraulic circuit and all washing & rinsing chambers. Multi-rinse area with built-in Wash-Safe Control system and rinse booster pump augrantees constant rinse pressure. CLEAR BLUE filtering system removes majority of soil from the wash water to ensure clean water for long time. Included medium pre-wash zone works with cold water of max. 40°C. Maximum Water Contact (MWC) wash arms are positioned along the full length of the wash tank. Powerful wash pump and specially designed wash spray arms guarantee cleaning. Washing is done with water circulating at 55-65°C. Final rinsing is done with clean water heated up to 85°C that is re-used in several phases in pre-rinse at around 70°C. Multi-rinse with double rinse tanks and multi rinse arms re-uses rinsing water several times to ensure hygiene on washed wares. Constant 0.4 liter/ rack rinse water consumption of cold water in any conveyor speed. Three conveyor speeds are selectable by the operator, one for maximum capacity, one compliant to DIN 10510 and one certified according to NSF/ANSI 3. Intuitive touch screen control panel provides easy communication on different levels. Easy drain of water done through control panel. Standard end of the day self cleaning cycle and sanitation cycle both including internal side of the door. Modularity allows split delivery, customization and upgrade on-site and over time

APPROVAL:

EM #
ODEL #
AME #
S #
IA #

Main Features

- ZERO LIME Device as a fully automatic cycle ensures total scale removal from the boiler, the hydraulic circuit, the washing chamber and the rinsing chamber allowing ultimate performances and lower energy consumption thanks to highly efficient heating elements.
- Built-in Energy Saving Device (ESD) utilizes the hot steam generated by the machine in the rinse and wash tanks to heat up incoming cold water up to 55°C before entering the boiler, thus saving energy.
- Multi-rinse technology guarantees rinse water consumption of 0.4 liters/rack regardless of the conveyor speed to ensure low energy, water, detergent and rinse aid consumption.
- CLEAR BLUE filtering system removes soil from the wash water providing cleaner water and highly active detergent thus ensuring better washing performance and lower running costs.
- Built-in WASH-SAFE CONTROL system raises water temperature to 85°C to sanitize the rinse water. No external boiler is required. Built-in air break and rinse booster pump ensure constant temperature and pressure throughout the rinsing cycle regardless of the inlet water condition.
- Maximum capacity per hour of 200 racks easy to switch to DIN 10510 or NSFANSI 3 compliant speed.
- Three conveyor speeds can be selected through the control panel by the operator and customized on site.
- Pre-wash section uses cold water so food remains are not "baked" onto the plates in order to have better pre-wash performance.
- Maximum Water Contact (MWC) wash arms are positioned along the full length of the wash tank.
- Multi-rinse arms in combination with double rinse tanks re-use final rinsing water in several phases to ensure hygiene and complete detergent removal on the washed wares.
- Auto-start/stop equipped in different zones ensures that the zone runs only when a rack is passing through it. This reduces water, energy, chemical consumption and noise.
- Built-in drain valve in the tanks allows automatic dump and fill to refresh the water in the tank without any interruption of the washing process.
- Intuitive touch screen control panel features userfriendly display to easily operate the machine and to monitor machine status. Three different levels of interaction are available each show relevant messages and information to the operator, the general maintenance staff and the authorized service partners.
- Automatic drain, clean and sanitize cycles featured as standard. The internal chambers, including the internal doors are completely cleaned or sanitized avoiding bacteria proliferation for maximum hygiene and reducing manual work/ time for operator.
- Self-draining wash pumps provide maximum hygiene and all wash and rinse zones drain automatically at the push of a button.
- All internal components: wash and rinse arms, tank





filters, curtains can be easily removed for cleaning.

- IP25 protection against water jets, solid objects and small animals (larger than 6 mm).
- Large counter balanced inspection doors allow unrestricted all-round access to the wash and rinse area. Optional Accessories Door is insulated with injected foam. This adds strength as well as reduces noise and heat loss.
- Adjustable feet for full access underneath the machine for cleaning
- Splashhood at the entrance avoids water spilling outside the machine.
- Unit equipped with USB port making it simple to read data
 Medium pre-wash zone for Electrolux such as machine identification, counters and consumption, components, devices and alarm logs. Machine parameters can be uploaded and downloaded and firmware updated.
- Automatic back-up mode is activated when a failure occurs. Guided troubleshooting for fast fixes including 300 • precises notifications and 23 easy-to-follow processes.

Construction

- Modularity design allows the machine not only be disassembled for delivery and re-assembled at customer's • site, but also to be customized and upgraded on-site and over time.
- All main components made in heavy duty anti-corrosive 304 type stainless steel: external front, side panels and internal chambers, wash and rinse arms, doors and rack transportation system.
- Dishwasher structure is held together with a solid 50 x 50 mm stainless steel frame to provide long-term sturdiness. • Kit of 12 stainless steel plugs for washing
- All electric components are put in one IP65 central box isolated from water and steam to ensure high reliability.
- External pre-arrangement for inlet water, drain water, Kit to adapt motorized table with detergent & rinse aid connections for fast and easy installation on both sides of the unit.
- Deep drawn pressed wash tank with fully rounded corners, Inclined extension table for roller sloped towards the drain to prevent dirt build up provides fast drainage in only a few minutes. Pressed wash tank with • Inclined extension table for splash hood no welded points offer a guaranteed water tight solution.
- All chambers without internal pipes and therefore no Kit splash hood for rack type with ESD hidden dirt traps.
- The unit is built on modularity concept for easy to add pre- Kit to convert pre-wash module to wash wash, wash and up to 2 dryer modules onsite.

Included Accessories

- 1 of Kit splash hood for rack type with ESD PNC 865280
- 1 of Kit delime for rack type PNC 865282

- Medium hot air blower zone without door PNC 534056 for Electrolux green&clean Multi Rinse Rack Type Dishwasher
- Corner drying zone for Electrolux PNC 534057 green&clean Multi Rinse Rack Type Dishwasher
- PNC 535036 green&clean Multi Rinse Rack Type Dishwasher with Energy Saving Device, Π ZERO LIME Device, WRAS/Watermark approval
- Large pre-wash zone for Electrolux PNC 535037 green&clean Multi Rinse Rack Type Dishwasher with Energy Saving Device, ZERO LIME Device, WRAS/Watermark approval
- Medium drying zone with door for PNC 535038 Electrolux green&clean Multi Rinse Rack Type Dishwasher
- Large drying zone with door for Electrolux PNC 535039 green&clean Multi Rinse Rack Type Dishwasher
- Kit end limit switch for Rack Type PNC 864138 🗅 dishwasher
- PNC 864239 arms for multi-rinse and compact rack type
- PNC 865232 green&clean Rack Type - Europe, UK, M. Ē., Africa, Asia, Latin America, Oceania
- PNC 865253 conveyor
- PNC 865254
- PNC 865280 PNC 865281 🗅 module
- Kit water softener for Rack Type PNC 865284 dishwasher PNC 865286 • Kit water meter
- Kit electronic connection for motorized PNC 865290 table and remote pre-wash module Π
- Kit of splash panel to change on the PNC 865291 🗆 splash hood for 90° and 180° curve table Lateral panel (to be used instead of PNC 865489
- splash hood on Rack Type with ESD) HACCP cable connection for Rack Type PNC 865490 dishwasher
- Kit water softener and reverse osmosis for PNC 865494 Rack Type Dishwasher



Warewashing green&clean multi-rinse Rack Type, Energy Saving Device, ZERO LIME Device, electric, 200r/h, R>L

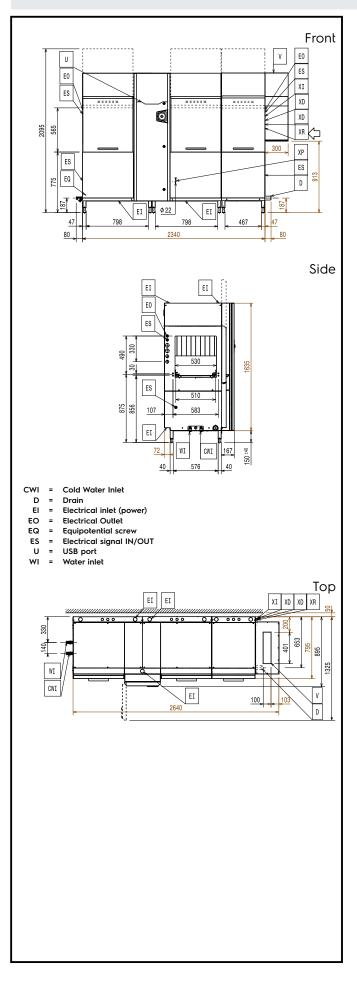
Electric		Ship Ship
Supply voltage: 535018 (EMR20NEREW) Default Installed Power: Electrical power min: When the machine runs at DIN Energy consumption: At average working condition Wash tank heating elements:	25.2 kWh	Ship Ship Ship Nois Refe IEC6 Tabl
Triple tank heating elements: Boiler heating elements: Wash pump size: Rinse pump size (final, duo, triple):	7 kW 5 kW 1.5 kW 0.55 / 0.32 / 0.32 kW	Air f Air t Air h The r.h. a refer
Water:		Late Sens
Inlet water line size: Inlet cold water line size: Drain line size: Inlet water supply pressure: Inlet water supply	G 3/4" / G 3/4" G 3/4" 50mm 1.5-6 bar	This attac
temperature (wash and rinse): The higher the temperature, th Recommended temperature: 5 Inlet water supply temperature (rinse and pre- wash):	5 - 65°C ne faster the warm-up. 50°C. 5 - 30 °C	
When below 7°fH/4°dH specie are needed.	0-14 °fH / 0-8°dH	
Flow rate of wash pump: Peak rate of drain flow: Wash tank size: Duo rinse tank size: Triple rinse tank size: Rinse water consumption: Rinse water consumption at max. speed:	500 I/h 1.8 I/s 70 I 20 I 20 I 0.4 I/rack constant 80 I/h	
Key Information:		
Productivity per hour (max. speed): Productivity per hour (DIN	200 racks/3600dishes	
compliant speed): Productivity per hour (NSF compliant speed): Wash Temperature: Duo rinse temperature: Final rinse temperature: Triple rinse temperature: External dimensions, Width: External dimensions, Height: External dimensions, Depth: For transportation purpose or reduced to 795mm by removin door handles.	ng the control box and the	
Height with door open: Charging hole size (width): Charging hole size (height): Net weight:	2095 mm 530 mm 490 mm 495 kg	

Shipping weight:	564 kg	
Shipping height:	1970 mm	
Shipping width:	1040 mm	
Shipping depth:	3100 mm	
Shipping volume:	6.35 m³	
Noise level:	<62 dBA	
Reference norm used to measure the noise: IEC60335-2-58 annex AA.		
Table to table distance:	2640 mm	
Air Emission:		
Air flow (top, exit):	86 / 145 m³/h	
Air temperature:	27 - 45 °C	
Air humidity (top, exit):	100 / 100 % r.h.	
The data is measured at exhaust points at 25°C and 60% r.h. ambient conditions, 18°C inlet water temperature and refer only to the machine.		
Latent heat:	6900 W	
Sensible heat:	4700 W	
This model requires a ventilation hood. Please refer to the		

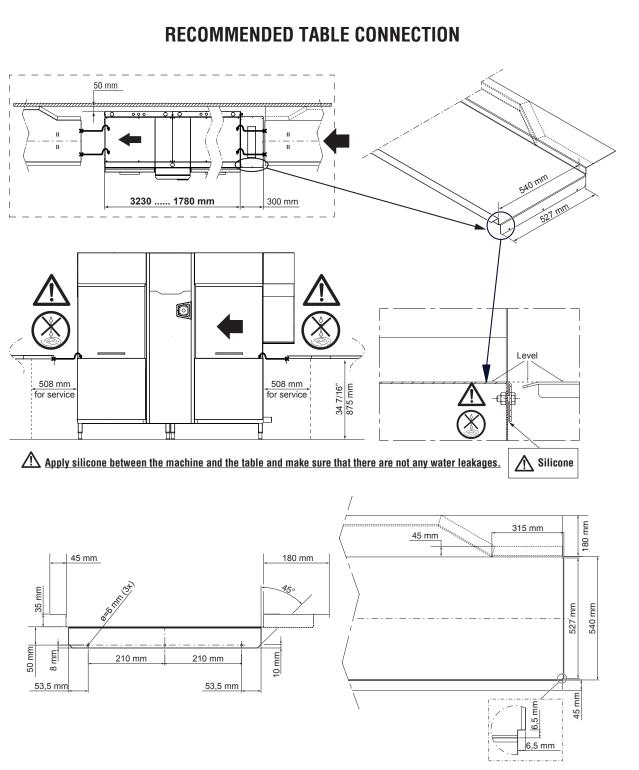
This model requires a ventilation hood. Please refer to the attached "Recommended Exhaust Hood Design".



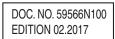
Warewashing green&clean multi-rinse Rack Type, Energy Saving Device, ZERO LIME Device, electric, 200r/h, R>L



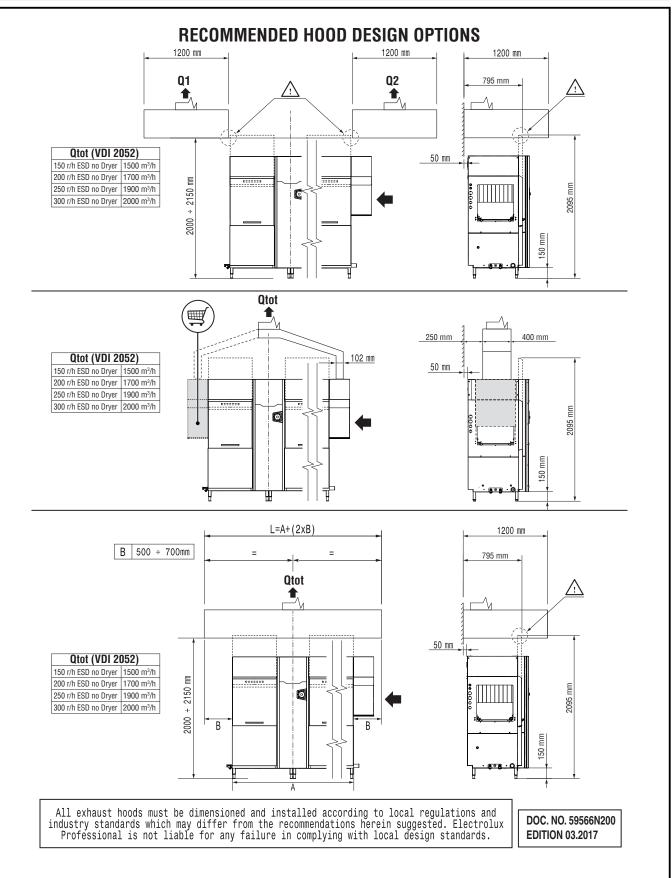




All tables must be connected to the dishwashing units according to local regulations and industry standards which may differ from the recommendations herein suggested. Electrolux Professional is not liable for any failure in complying with local design standards.







Warewashing green&clean multi-rinse Rack Type, Energy Saving Device, ZERO LIME Device, electric, 200r/h, R>L The company reserves the right to make modifications to the products without prior notice. All information correct at time of printing.

